

# Healthcare Jan - Dec 24

**HIGHLIGHTS** 

\$82,528

Average earnings per job within occupations that span the Healthcare sector.

\$34.34/Hr

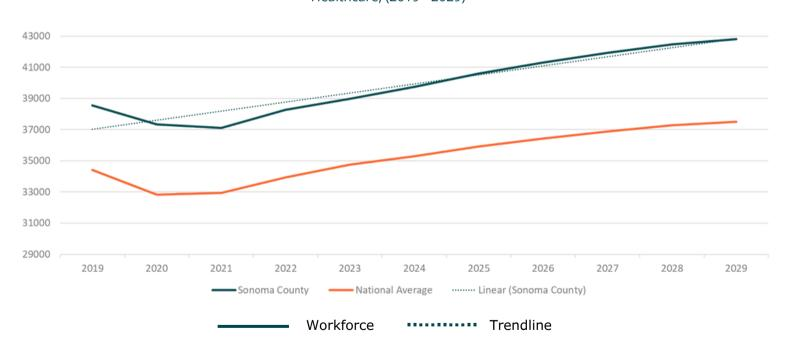
Median advertised hourly wage for healthcare jobs in Sonoma County.

\$3.9 Billion

Total Gross Regional Product (GRP) in 2024, representing approx. **10%** of the region's total economic output.

### **Employment Forecast, Sonoma County**

Healthcare, (2019 - 2029)



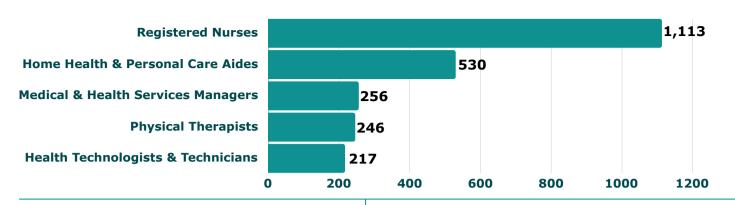
## **Projected Employment**

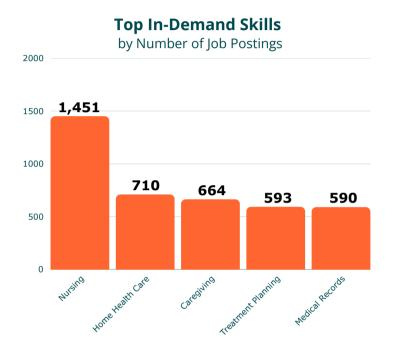
 An 8% avg. increase in payroll is anticipated in Sonoma County over the next 4 years, increasing from 39,751 in 2024 to 42,794 by 2029. This trend coincides with the national average.

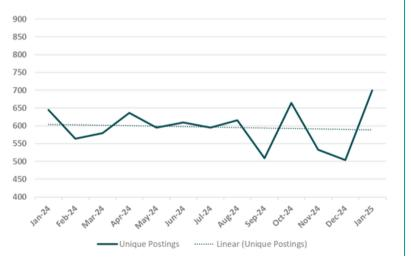
### **Posting Data**

51% of unique job postings listed no education.
 23% listed 0-1 years, and 20% included 2-3 years. These metrics are anticipated to remain consistent over the next several quarters.

#### **Top Job Postings**

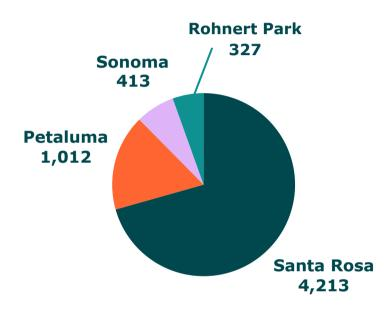




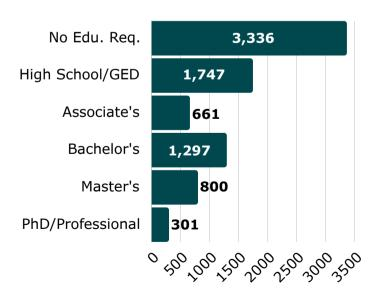


**Unique Monthly Job Postings** 

## **Top Cities Posting**



# **Education Requirement by Job Posting**





7,108

621

28

**Total Unique Postings** 

**Competing Employers** 

**Median Posting Duration** 

	~	•	
IAN	$I \cap m$	naniae	HIVING
	CUIII	valles	пппг
		panies	

Providence (1,121)

**Kaiser Permanente (550)** 

Sutter Health (409)

AccentCare (131)

**Maxim Healthcare Services (123)** 

## Top Soft Skills

**Communication (2,305)** 

Management (1,627)

**Customer Service (1,080)** 

Leadership (907)

Operations (745)

# **Top Technical Qualifications**

**Basic Life Support (BLS) Certification (1,660)** 

Registered Nurse (RN) (1,376)

Valid Driver's License (801)

**Cardiopulmonary Resuscitation (CPR) Certification (790)** 

Advanced Cardiovascular Life Support (ACLS) Certification (438)

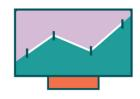
Licensed Vocational Nurse (LVN) (380)

**Certified Nursing Assistant (CNA)** 



# **Annual Impact Analysis**

Assessing the projected economic impact of a new healthcare facility in Sonoma County that adds 125 new jobs.



	Employment	Labor Income	Value Added	Output
Direct	150	\$14.1 Million	\$18.4 Million	\$25.6 Million
Indirect	14.22	\$1.1 Million	\$2.1 Million	\$3.8 Million
Induced	44.15	\$2.8 Million	\$5.5 Million	\$8.4 Million
Totals	208.37	\$18.1 Million	\$26.1 Million	\$37.8 Million

#### SUMMARY

This analysis examines the estimated annual fiscal impact of a new healthcare facility in Sonoma County, California, represented by an employment size of 150. Key metrics of focus employment, labor income, value added, and output, which collectively highlight the healthcare sector's significant contributions to the local economy. By including direct (immediate revenue generated), indirect (economic activity generated from within the supply chain), and induced impacts (revenue in the local economy spurred by the spending of those employed), this analysis reflects the direct and indirect benefits of a healthcare facility hiring of this size, emphasizing its broader fiscal implications for employment and local economic activity in Sonoma County.

#### **METHODOLOGY & SOURCES**

This report provides a snapshot of the job market for Sonoma County's healthcare industry between January and December, 2024. Data from unique job postings is collected by JobsEQ+ and Lightcast Analytics, including: top employers, occupational groups, job postings, median annual salaries, largest employers, economic impact analyses, and top skills and certifications. Lightcast and JobsEQ+ are unable to access any non-publicly posted jobs, so data may not reflect the hiring demands of all Sonoma County employers.

Interested readers are encouraged to contact data resource agencies for further research or to visit www.sonomaedc.org for more information. Please direct all inquiries or suggestions for future reports to the EDC by calling (707) 565-7170 or emailing edc@sonoma-county.org.

#### **FOUNDATION SPONSORS**

**Presenting Level** 











Premiere Level













Morgan Stanley North Bay Association of REALTORS



**Executive Level**